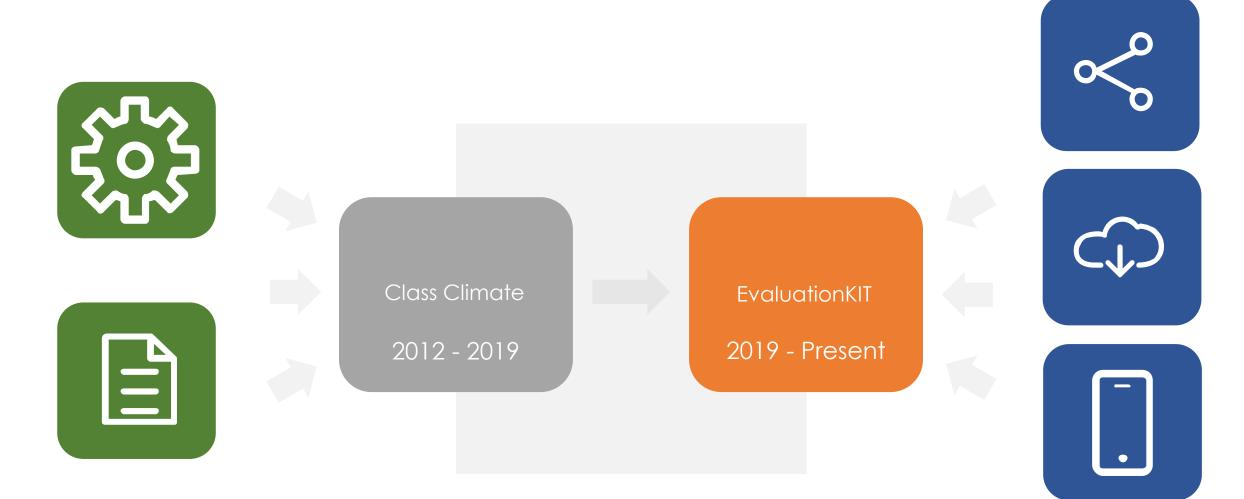
University of South Alabama Student Perceptions of Instruction Response Rates and Scores



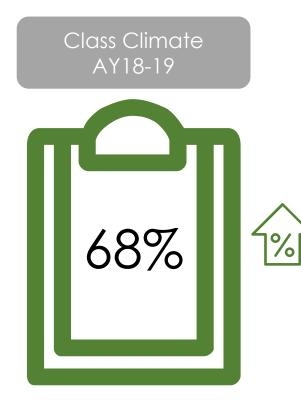
Evaluation Platform Transition

The University transitioned from Class Climate to EvaluationKIT in the fall of 2019.

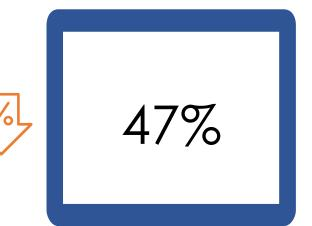


Evaluation Platform:

Response Rate Comparison







Please Note » The response rate listed above is affected by several factors such as the adoption of a new survey platform, transition from paper to electronic evaluations for some programs, implementation of a new survey instrument, use of a new survey email address, and the university's transition to remote learning due to COVID-19.

(used during all terms except for courses that transitioned to remote learning in spring 2020)

Please rate the instructor's effectiveness in the following areas: Excellent Very Good Good Fair Poor 0 Organizing the course: 0 0 0 0 0 0 Explaining course requirements, 0 0 0 grading criteria, and expectations: Communicating ideas and/or 0 0 0 0 0 information: Showing respect and concern for 0 0 0 0 0 students: 0 0 0 0 0 Stimulating interest in the course: 0 0 0 0 Creating an environment that helps 0 students learn: 0 Giving useful feedback on course 0 0 0 0 objectives: Helping students achieve course 0 0 0 0 0 objectives: 0 0 0 0 0 Use of USAonline to support my learning in this course was: Use of USAonline to communicate 0 0 0 0 0 important course information was: 0 0 0 0 0 Overall, the effectiveness of the instructor in the course was:

Modified SPI

(used only during spring 2020 after transition to remote learning)

Section 1: Before you respond about the transition to remote instruction, please give your perceptions of the class prior to the transition to fully online instruction:

Please tell us your perception of the quality of the class prior to the transition on March 23rd.

O Poor

O Fair

O Good

VS.

O Excellent

Section 2: For this class, please give us your perceptions about this class after the transition to remote instruction:

After the transition to remote instruction...

	Strongly Agree	Agree	Neither Agree nor Disagree	Disagree	Strongly Disagree
I received clear communication from the faculty member about the transition of this class to remote instruction.	0	0	0	0	0
I received timely communication from the faculty member about the transition of this class to remote instruction	0	0	o	0	0
The communication I received about the transition to remote instruction in this class told me what I needed to know so that I could best continue my learning?	0	o	0	0	0
The requirements for graded assignments in this class were made clear to me (e.g., tests, papers, quizzes).	0	0	0	0	0

After the transition to remote instruction...

	Poor	Fair	Good	Excellent
The quality of class materials/documents after the transition to remote instruction in this class was:	0	0	0	0
The quality of instruction after the ransition to remote instruction was:	0	0	0	0
The quality of feedback I received about my performance on graded assignments (e.g., tests, papers, quizzes) in this class was:	0	0	0	0

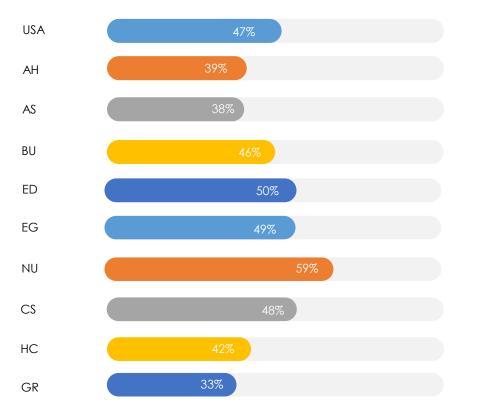
SPI Response Rates: University / Colleges / Schools

The charts provided below present Student Perception of Instruction (SPI) response rate comparisons for AY20 and AY21.

VS.

2019 - 2020

The SPI response rates provided below are for Fall 2019 and Spring 2020 (includes courses that received the modified SPI due to the University's transition to remote learning in March 2020).



2020 - 2021

The SPI response rates provided below are for Fall 2020 and Spring 2021.

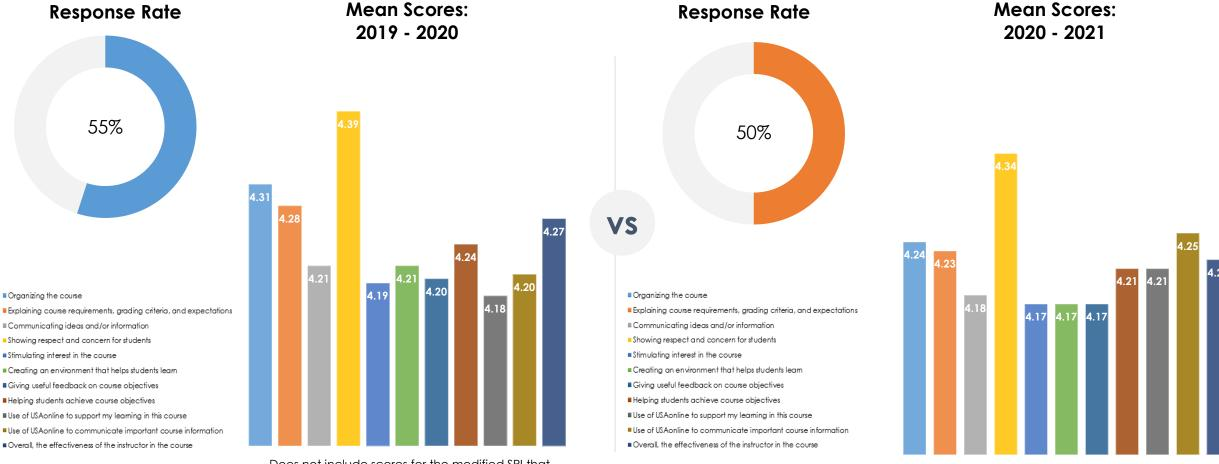


USA Student Perceptions of Instruction: Response Rates and Item Scores

The charts provided below present SPI response rate comparisons for AY20 and AY21.

Please rate the instructor's effectiveness in the following areas:

Scale: 5 = Excellent, 4 = Very Good, 3 = Good, 2 = Fair, 1 = Poor



Does not include scores for the modified SPI that was administered to courses effected by the March 23rd transition to remote learning.

USA Student Perceptions of Instruction: Item Scores AY20 vs AY21

Please rate the instructor's effectiveness in the following areas (mean):

Does not include scores for the modified SPI that was administered to courses effected by the March 23rd transition to remote learning. 4.45 4.40 4.35 4.30 4.25 4.20 1.18 4.15 4.10 4.05 Organizing the Explaining Communicating Showing Stimulating Creating an Giving useful Helping Use of Use of Overall, the course ideas and/or respect and interest in the environment feedback on students USAonline to USAonline to effectiveness of course information the instructor in requirements, concern for course that helps course achieve course support my communicate students students learn objectives objectives learning in this the course grading criteria, important and course course expectations information

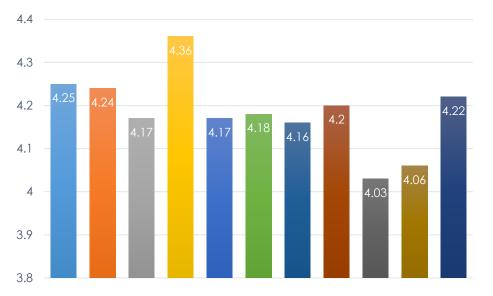
2019 - 2020 2020 - 2021

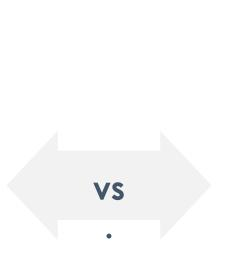
Scale: 5 = Excellent, 4 = Very Good, 3 = Good, 2 = Fair, 1 = Poor

SPI: Fall 2019 vs Fall 2020

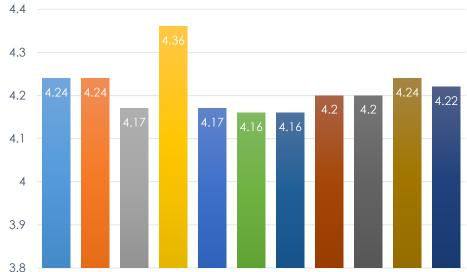
The charts presents below represent scores for the fall 2019 and fall 2020 SPIs.

Fall 2019 (Response Rate: 50%)





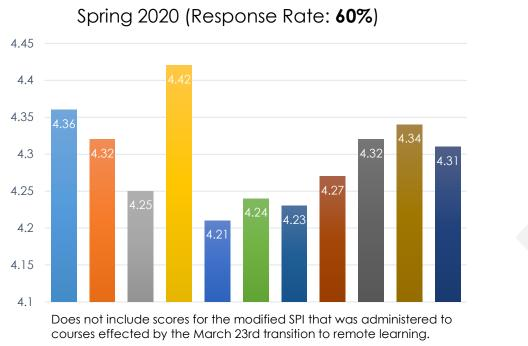
Fall 2020 (Response Rate: 48%)



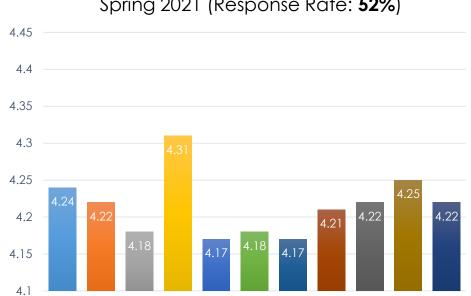


SPI: Spring 2020 vs Spring 2021

The charts presents below represent scores for the spring 2020 and spring 2021 SPIs.







Spring 2021 (Response Rate: 52%)

Organizing	Explaining course	Communicating	Showing respect	Stimulating	Creating an	Giving useful	Helping	Use of USAonline	Use of USAonline to	Overall, the
	requirements,	ideas and/or	and concern for	interest in the	environment	feedback on		to support my	communicate	effectiveness of
	grading criteria, and	information	students	course	that helps	course	achieve course	learning in this	important course	the instructor in
	expectations				students learn	objectives	objectives	course	information	the course

USA Student Perceptions of Instruction: Response Rate and Item Scores Spring 2021: Modified SPI

The following items were included in the modified SPI. This instrument was used only during spring 2020 for courses that transitioned to remote instruction on March 23, 2020.

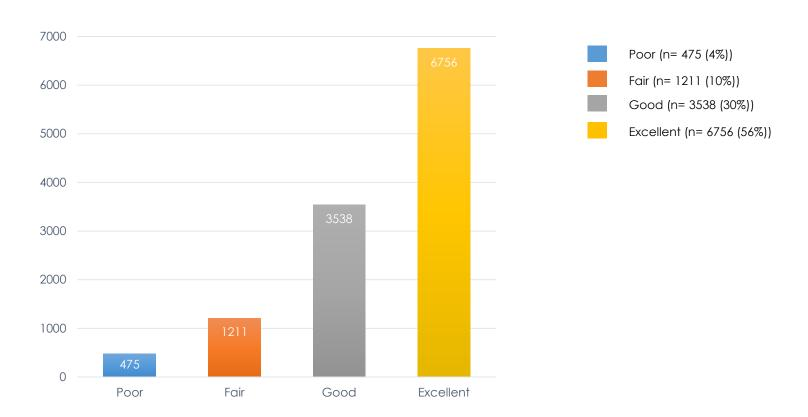
Response Rate 32%



8000

Please tell us your perception of the quality of the class prior to the transition on March 23rd.

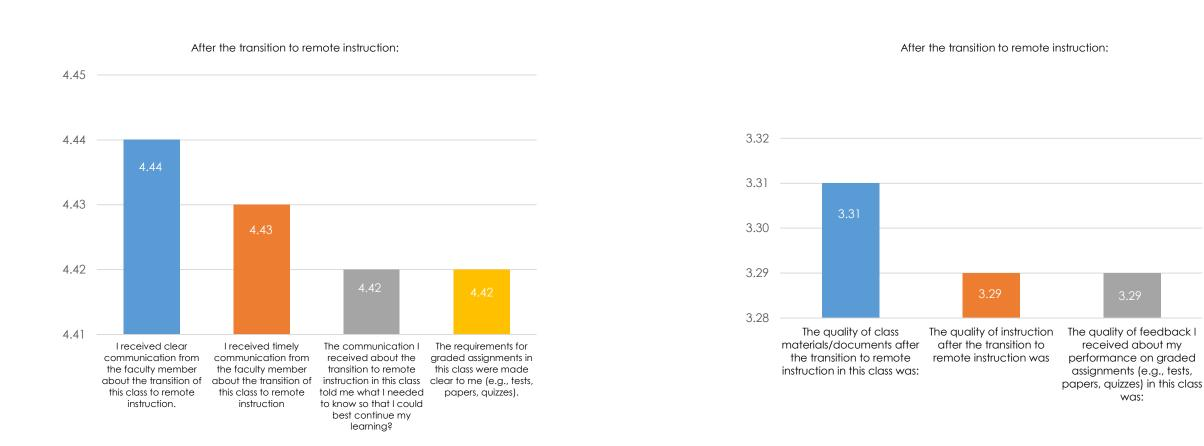
Scale: 1 = Poor, 2 = Fair, 3 = Good, 4 = Excellent



USA Student Perceptions of Instruction: Response Rate and Item Scores Spring 2021: Modified

The following items were included in the modified SPI. This instrument was used only during spring 2020 for courses that transitioned to remote instruction on March 23, 2020.

Response Rate 32%



Scale: 5 = Strongly Agree, 4 = Agree, 3 = Neither Agree nor Disagree, 2 = Disagree, 1 = Strongly Disagree